

DWNER'S MANUAL



In order to download the original manual,

Beware that this file is a preview.

please contact info@ribtech.com

INDEX

1. GENERAL INFORMATION, DESIGN AND PRODUCTION	2	8. OPERATING YOUR BOAT	24
2 THEROPHICETON	_	8.1. Pre Operation Checks	24
2. INTRODUCTION	2	8.1.A. What and How to Control	24
2.1. Degrees of Hazard	3	8.2. Controlling Electrical Systems	25
2.2. Explanation of Manufacturer's Plate	3	8.3. At the Port	25
	_	8.4. Vibrations	25
3. CLASSIFICATION, CERTIFICATION AND SPECIFICATIONS	4	8.5. Shifting	25
3.1. AXIS 3.1 EU Declaration of Conformity	5	8.6. Trim	26
3.1.A. AXIS 3.1 Technical Specifications	6	8.7. First Operating Hours	26
3.2. AXIS 3.4 EU Declaration of Conformity	7		
3.2.A. AXIS 3.4 Technical Specifications	8	9. SAFETY	26
3.3. AXIS 3.8 EU Declaration of Conformity	9	9.1. Operator's Responsibilities	27
3.3.A. AXIS 3.8 Technical Specifications	10	9.2. Overloading	27
3.4. AXIS 4.2 EU Declaration of Conformity	11	9.3. Weather Conditions	28
3.4.A. AXIS 4.2 Technical Specifications	12	9.3.A. What to Do in Severe Weather	28
3.5. AXIS 4.8 EU Declaration of Conformity	13	9.4. Fire	28
3.5.A. AXIS 4.8 Technical Specifications	14	9.5. Carbon Monoxide Hazard	28
3.6. AXIS 5.3 EU Declaration of Conformity	15		
3.6.A. AXIS 5.3 Technical Specifications	16	10. MAINTENANCE AND STORAGE	29
		10.1. Marine Environment	29
4. BOAT IDENTIFICATION, EQUIPMENT AND FEATURES	17	10.2. Cleaning	29
4.1. Frp Section	17	10.3. Below Waterline	29
4.1.A. Construction	17	10.4. Cover (optional)	29
4.1.B. Deck Fittings and Console Features	17	10.5. Stainless Steel	30
4.2. Inflatable Tubes	17	10.6. Correct Materials and Components	30
4.2.A. Tubes	17	10.7. Winter Storage	30
4.2.B. Inflation / Deflation	18	•	
,		11. REPAIRING	31
5. SYSTEMS AND CIRCUITS	19	11.1. Fabric Repairing	31
5.1. Propulsion System Electrical System	19	11.2. Using the Repairing Kit	32
5.2.A. Electrical Installation	19	11.3. Leakage and Breakage in Valves	33
5.2.B. Switch Panel	20	11.3.A. Leakage	33
5.2.C. Main Switch	21	11.3.B. Breakage	34
5.3. Fuel System	21	1110101 Droutings	
5.3.A. Fuel and Oil	21	12. TRAILERING	34
5.3.B. Safety Advice on Filling Fuel Tanks	22		-
5.4. Bilge Pump	22	13. WARRANTY TERMS	37
5.5. Hydraulic Steering System	23	13.1. Boat Structural Hull Warranty	37
5.6. Control System	23	13.2. Tube Warranty	37
5.0. Control System	23	13.3. General Warranty	37
6. SPECIAL MANUALS	23	13.4. Exterior Finish Warranty	37
O. OF ECIAL PIANOALS	23	13.5. Customer Obligations	38
7. ENVIRONMENTAL CONSIDERATIONS	23	13.6. Warranty Exceptions	38
71 ENVIRONMENTAL CONSIDERATIONS	23	13.7. General Provisions	40

1. GENERAL INFORMATION, DESIGN and PRODUCTION

HIN TR-

Please write your boat's Hull Identification Number (HIN), which can be found as molded in gelcoat on the starboard side of the transom.

NORTHSTAR is a trademark of RIBTECH A.S.

All Northstar Rigid Hull Inflatable Boats are manufactured by RIBTECH A.S. (also called NORTHSTAR throughout this manual.)



www.northstarboats.com

RIBTECH DENİZ ARAÇLARI ÜRETİMİ A.S.

Address: Yazıbaşı Mh. 306 Sk. No:3/1 Torbalı / Izmir 35875 Turkev

Phone: 0 232 853 90 44 Fax: 0 232 853 90 14

E-Mail: info@ribtech.com

Northstar AXIS Tenders have been tested regarding stability, freeboard, buoyancy, and flotation according to EN ISO 6185-3 to determine the requirements for the number of persons allowed and the additional loading.

2. INTRODUCTION

This manual is intended to assist in the safe use of your Northstar AXIS Tender. Please read carefully.

This owner's manual is not a course on safe navigation and seamanship. If this is a boat type you are not familiar with, make sure you have the necessary knowledge and experience before using your AXIS Tender for your own safety.

Please make sure that your AXIS Tender is suitable for weather and sea conditions in your area of use and ensure that your crew can operate the boat in these conditions.

This owner's manual is not a detailed maintenance or troubleshooting guide. In the event of a problem, contact the boat manufacturer or your dealer.

Trained and authorized persons should always be preferred for maintenance, repairs, or modifications. Any changes that may affect the safety aspect of the boat should be assessed, performed, and documented by authorized persons. The boat manufacturer cannot be held responsible for any unauthorized changes.

Maintain your AXIS Tender at all times and understand the wear and tear that may result from faulty or excessive use of the boat over time

No matter how strong, each AXIS Tender can be severely damaged if not handled correctly. To ensure safe navigation, always adjust the speed and direction of your AXIS Tender according to the sea conditions.

While onboard, everyone should wear a suitable life jacket.

PLEASE STORE THIS MANUAL IN A SAFE PLACE AND PASS IT ON TO THE NEXT OWNER.

2.1. INFORMATION ON DEGREES OF HAZARD

Throughout this manual, specific precautions and symbols identify safety-related information.

Following Safety Warnings are found:



Denotes an extreme intrinsic hazard exists which would result in high probability of death or irreparable injury if proper precautions are not taken.



Denotes a hazard exists which can result in injury or death if proper precautions are not taken.



Denotes the reminder of safety practices or directs attention to unsafe practices which could result in personal injury or damage to the craft or components.


When you see one of the above marks in this manual, pay special attention to the points mentioned.

In addition, many areas of your AXIS Tender contain safety-related labels that warn the operator and passengers.

EU legislation requires the CE mark to be applied to the Manufacturer's Plate.

2.2. EXPLANATION OF MANUFACTURER'S PLATE

The manufacturer's plate, which is fixed at the console, looks like the following:



For craft with outboard engines, mass of the craft in the light craft (unladen) condition (kg) includes the weight of the heaviest recommended outboard engine, however, in some cases (a small rowing or outboard tender for example) the craft may be used with or without the outboard. In these cases, it would be useful to also know the weight without the outboard motor (perhaps to see if it is light enough to carry on a car roof).



The maximum recommended load includes the weight of all persons onboard, all provisions and personal effects, any equipment not included in the light craft mass, cargo (if any), and all consumable liquids (water, fuel, etc.).



Do not exceed the maximum number of persons. Regardless of the number of persons on board, the total weight of persons and equipment must never exceed the maximum recommended load. Always use the seats/seating spaces provided.



When loading your AXIS Tender, never exceed the maximum recommended load. Always load the craft carefully and distribute loads appropriately to maintain the design trim (approximate level). Avoid placing heavy weights high up.

3.CLASSIFICATION, CERTIFICATION AND SPECIFICATIONS

All AXIS Tenders are manufactured in compliance with ISO 6185-3 (Standardization of small crafts less than 8 m. with an engine power rating of 15 kW and greater) which specifies the minimum safety characteristics required for the design, materials of use, manufacture and testing of inflatable boats and rigid inflatable boats.

The following Declaration of Conformity (DoC) Certificates specify the design, construction, and noise emission requirements for each AXIS Tender in compliance with EU legislation.

This section also contains principal data in accordance with ISO 8666 which applies to small craft having a length of the hull (L_h) of up to 24 meters defining the main dimensions and related data and of mass specifications and loading conditions.

Following each AXIS model's Declaration of Conformity Certificate, technical specifications and general view with dimensions will be found.

3.1. AXIS 3.1 DECLARATION OF CONFORMITY

Version in English language approved by RCD ADCO on 8th June 2016

Name of recreational craft manufa Address:YAZIBAŞI MAH. 306			ARI UKETIMI A.S.	
Town: TORBALI - IZMIR	5010 110. 5/1		5875Countr	y: TURKEY
Name of authorised representative	(if applicable):			
Address:				
Town:		Post Code:	Countr	y:
			B+C] G. □ H
			ible):	
Address:				
Town:		Post Code:	Country:	ID Number:
Notified Body certificate 1 number	(if applicable):			Date://
Module used for noise emission ass	sessment (if applica	ıble): 🗌 A 🛛	AI 🗆 G 🗆 H	
Address:				
			Country:	
Notified Body certificate ¹ number				Date://
Other Community Directives appli	_			
DESCRIPTION OF RECREATION	NAL CRAFT:			
Watercraft Identification Number:		LT ; F	R I B	
Brand name of the Recreational Craft:	NORTHSTAR		Model or Type: AXIS 3.1	
Rigid Influrable Stype of hale:	Category Number of Person	ee Reinforced Plastic	Stall, projected sail arou Arc. Hamma propiolem Engine most progulation Engine most progulation Onter (specify speciashle): Instituted origins to par of it speciashle): Instituted origins to par of its projection Instituted combustion, Description Instituted combustion, Frost (St) Instituted combustion, Frost (St) Instituted combustion, Frost (St) Other (specify): Institute of the combustion of t	
	c 4	400	Sail-drive	
Length of hull L _{tt} : 3.10 m Beam of hull B _{tt} : 1.81 m	_ D	1	Other (specify):	le): Yes 🗆 No 🗀
Maximum Draught T:m Deck: Fully enclosed Partially protected Open			Integral exhaust propulsion (if applice) Installed engine power: Installed engine power: Number of propulsion engines: Maximum recommended engine mass ² :	kW
☐ Open		esponsibility of the n	nanufacturer. I declare on behalf of the ma	nutheturer that the recreational c
This declaration of conformity is issumentioned above fulfils the requirem				
	nents specified in Ar	ticle 4 (1) and Anne	x I of Directive 2013/53/EU. Signature and title: (or an equivalent marking)	

Essential requirements (reference to relevant articles in Armest IA & C of the Directive)	Harmonised standards Full Application	Harmonised standards Partisl application, see tech. file	Other reference documents 3 Full Application	Other reference documents Partial Application , see tech. fle	Other proof of conformity See technical, the	Specify the harmonised ⁴ standards or other reference documents used (with year of publication like 'EN ISO 8666:2002')
	Tic	k only	one b	ox per	line	All lines right of ticked boxes must be filled in
General requirements (2)						
Principal data – main dimensions	×					EN ISO 8666:2002
Watercraft Identification Number – WIN (2.1)	×					EN ISO 10087:2006
Watercraft Builder's Plate (2.2)	×					14945
Protection from falling overboard and means of reboarding (2.3)	×					15085
Visibility from the main steering position (2.4)	×					11591
Owner's manual (2.5)	⊠					10240
Integrity and structural requirements (3)						
Structure (3.1)	×					12215-1,12215-4
Stability and freeboard (3.2)	×					6185-3
Buoyancy and flotation (3.3)	×					6185-3
Openings in hull, deck and superstructure (3.4)	×					9093,9094-1312216
Flooding (3.5)	×					6185-3
Manufacturer's maximum recommended load (3.6)	×					6185,-
Liferaft stowage (3.7)						
Escape (3.8)						
Anchoring, mooring and towing (3.9)	×					6185-3
Handling characteristics (4)	⊠					6185-3
Engines and engine spaces (5.1)	_	_	_	_	_	
Inboard engine (5.1.1)			<u> </u>			
Ventilation (5.1.2)						
Exposed parts (5.1.3)						
Outboard engine starting (5.1.4)	⊠					11547
Fuel system (5.2)	_	-	_	-	_	
General – fuel system (5.2.1)	⊠					7840,9094
Fuel tanks (5.2.2)	⊠					10088,16147
Electrical systems (5.3)						
Steering systems (5.4)	_	_	_	_	_	
General – steering system (5.4.1)	×]] [8848,10592,13929,28847,28848
Emergency arrangements (5.4.2)	×		0]	
Gas systems (5.5)						
Fire protection (5.6)	573	П				L 0004 4
General – fire protection (5.6.1)	⊠					9094-1
Fire-fighting equipment (5.6.2)					0	
Navigation lights, shapes and sound signals (5.7)	×]]] [KVR
Discharge prevention (5.8)	⊠					8099
Annex I.B – Exhaust Emissions 5	_					
Annex I.C - Noise Emissions ⁶	×	_	_		_	
Noise emissions level (I.C.1)						

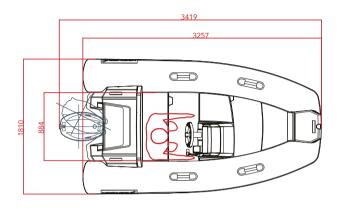
<sup>Such as non-harmonised standards, rules, regulations, guidelines, etc.

Standards published in EU Official Journal
See Declaration of Conformity of engine manufacturer

Only to be completed for boots with inboard engines or steendrive engines without integral exhaust</sup>



Length	325 cm. / 10'7"
Beam	181 cm. / 5'11"
Weight	210 kg. / 462 lbs
Tube Diameter	0.40 m. / 15.7"
Suggested Tube Pressure	0.18 bar / 2.6 psi
No. of Chambers	3
Maximum Persons	4
Minimum Power	20 HP
Maximum Power	30 HP
Recommended Power	25 HP
Shaft Length	S/L
Fuel Tank Capacity	33 lt. / 8.7 US Gal
Design Category	CE - Cat. C





3.2. AXIS 3.4 DECLARATION OF CONFORMITY

Version in English language approved by RCD ADCO on 8th June 2016

	cturer: RIBTECH DENIZ ARACL	ARI URETIMI A.S.	
Address:YAZIBAŞI MAH. 306			
	Post Code: 35		y: TURKEY
Name of authorised representative	(if applicable):		
Address:			
	Post Code:		
	uction assessment:		G□н
Name of Notified Body for <u>design :</u> Address:	and construction assessment (if applica	ole):	
Town:	Post Code:	Country:	
Notified Body certificate number	(if applicable):		Date://
	nission assessment (if applicable):		
Town:	Post Code:	Country:	
Notified Body certificate ¹ number	(if applicable):		Date://
Other Community Directives appli			
DESCRIPTION OF RECREATION			
Watercraft Identification Number:	TIR	RIB	
Brand name of the Recreational Craft:	NORTHSTAR	Model or Type: AXIS 3.4	
Rigid Inflatable Type of hull: Monohull	□ Rigid-Inflatable (RIB) □ Multiball	Craft main propulsion: Soil, projected sail area :: Human propulsion Engine/motor peopulsion Other (specify): Installed engine type (if applicable):	m,
Iuli construction material: Aluminium, aluminium alloys Steel, seed alloys Other (specify): Recreational Craft	Moulded Fibre Reinforced Plastic Wood Wood Category Number Max Load of Open	☐ Internal combustion, Diesel (CI) ☐ Internal combustion, Petrol (SI) ☐ Internal combustion, LPG/CNG ☐ Electric ☐ Other (specify): ☐ Installed propulsion type (if applicable):	
Aluminium, aluminium alloys Sted, seel alloys Other (speel)y: Secretional Craft Design category(-is) related to the National Craft Aluminium recommended aumber of Secretional Craft Aluminium recommended aumber of Secretional Craft Secretional Cra	☐ Wood	■ Internal combustion, Petrol (SI) ☐ Internal combustion, LPG/CNG ☐ Electric ☐ Other (specify):	
Aluminium, aluminium alloys Sted, seel alloys Other (specify);	Category Number (kg) A Persons C 4 4 425	■ Internal combustion, Petrol (SI) Internal combustion, LPG/CNG □ Electric □ Other (specify) Installed propolition type (if applicable) □ Outboard □ Indexed with shaft line □ Z or Sternafors □ Sisl-drive □ Other (specify)	te): Yes
Multimition aluminium alloys	Category Number (kg) A Persons C 4 4 425	■ Internal conduction. Proof (SI) □ Internal conduction. In PGCNOS □ Internal conduction. In PGCNOS □ Internal conduction. In PGCNOS □ Internal conduction. In PGCNOS □ Internal conduction. In PGCNOS □ Internal conduction. In PGCNOS □ Internal conduction. In PGCNOS □ Internal conduction. In Internal conduction. In Internal Conductio	No No No No No No No No

Essential requirements (reference to retevent articles in Annex IA & IC of the Directive)	Harmonised standards Full Application	Harmonised standards Partisl application, see tech; fle	Other reference documents 3 Full Application	Other reference documents Partial Application , see both. (fle	Other proof of conformity See sechnical, the	Specify the harmonised * standards or other reference documents used (with year of publication like *EN ISO 8666 2002*)
	<u>Ti</u>	ck only	one E	ox per	line	All lines right of ticked boxes must be filled in
General requirements (2)	×					
Principal data – main dimensions Watercraft Identification Number – WIN (2.1)	×					EN ISO 8666:2002 EN ISO 10087:2006
Watercraft Identification Number – WIN (2.1) Watercraft Builder's Plate (2.2)	×					14945
Protection from falling overboard and means of reboarding (2.3)	×					15085
Visibility from the main steering position (2.4)	×					11591
Owner's manual (2.5)	×] [10240
	М	ш	ш		ш	10240
Integrity and structural requirements (3) Structure (3.1)	×	П	П	П	П	12215 1 12215 4
Structure (3.1) Stability and freeboard (3.2)	×	П	П			12215-1,12215-4 6185-3
Buoyancy and flotation (3.3)	×					6185-3
	_		_		_	
Openings in hull, deck and superstructure (3.4)	×					9093,9094-1312216 6185-3
Flooding (3.5)	×	П				
Manufacturer's maximum recommended load (3.6)		П				6185,-
Liferaft stowage (3.7)	_	_		_		
Escape (3.8)						CADE 2
Anchoring, mooring and towing (3.9)	×					6185-3
Handling characteristics (4)	M	П	П		П	6185-3
Engines and engine spaces (5.1)	П	П	П	П	П	T
Inboard engine (5.1.1)	_		_	_	_	
Ventilation (5.1.2)						
Exposed parts (5.1.3)						11547
Outboard engine starting (5.1.4)	⊠					11547
Fuel system (5.2)	-	_				
General – fuel system (5.2.1)	⊠					7840,9094
Fuel tanks (5.2.2)	×					10088,16147
Electrical systems (5.3)						
Steering systems (5.4)	_	_	_	_	_	
General – steering system (5.4.1)	×]	8848,10592,13929,28847,28848
Emergency arrangements (5.4.2)	×		0]		
Gas systems (5.5)						
Fire protection (5.6)	573	_				00044
General – fire protection (5.6.1)	×					9094-1
Fire-fighting equipment (5.6.2)						In In
Navigation lights, shapes and sound signals (5.7)	×					KVR
Discharge prevention (5.8)	⊠					8099
Annex I.B – Exhaust Emissions 5	-					
Annex I.C - Noise Emissions ⁶	52					T
Noise emissions level (I.C.1)	×] [
Owner's manual (I.C.2)	×					

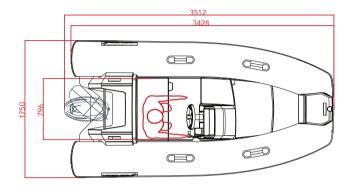
<sup>Such as non-hammonised standards, rules, regulations, guidelines, etc.

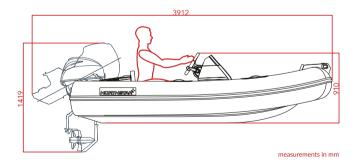
Standards published in EU Official Journal
See Declaration of Conforming of engine manufacturer

Only to be completed for boots with inboard engines or sterndrive engines without integral exhaust</sup>



Length	340 cm. / 11'2"
Beam	175 cm. / 5'9"
Weight	210 kg. / 462 lbs
Tube Diameter	0.41 m. / 16.1"
Suggested Tube Pressure	0.18 bar / 2.6 psi
No. of Chambers	3
Maximum Persons	4
Minimum Power	25 HP
Maximum Power	40 HP
Recommended Power	30 HP
Shaft Length	L
Fuel Tank Capacity	33 lt. / 8.7 US Gal
Design Category	CE - Cat. C





3.3. AXIS 3.8 DECLARATION OF CONFORMITY

Version in English language approved by RCD ADCO on 8th June 2016

2 For outboard powered boats only

Name of recreational craft manufa	cturer: RIBTECH DENI	Z ARACLARI U	RETIMI A.S.	
Address:YAZIBASI MAH. 306				
Town: TORBALI - IZMIR	Pos	Code: 35875	Countr	y: TURKEY
Name of authorised representative				
Address:	(п прополого)			
	Pos	t Code:	Countr	v:
Module used for design and constr				
Module used for <u>design and constr</u> Name of Notified Body for <u>design</u> a				ј с ⊔н
Address:				
	Pos	t Code:	Country:	ID Number:
Notified Body certificate number				Date://
Module used for noise emission ass		O . M C	c 🗆 "	
Name of Notified Body for noise en				
Address:				
Town:		t Code:	Country:	ID Number:
Notified Body certificate ¹ number (if applicable):			Date://
Other Community Directives appli	ed:			
DESCRIPTION OF RECREATIO	NAL CRAFT:			
Watercraft Identification Number:		TR-	RIB	
Brand name of the Recreational Craft:	VORTHSTAR		Model or Type: AXIS 3.8	
brand manie or the recordinatin Crast.			modern Types	
Type of construction:	Rigid-Inflatable (RIB)	Cra	R main propulsion:	,
☐ Kiga ☐ Intistable	₩ Kigha-Innaranie (KIB)		Sail, projected sail area As: Human propulsion	
Type of hull:	-		Engine/motor propulsion	
Monobull	☐ Multihull		Other (specify):	
Hull construction material:			Internal combustion, Diesel (CI)	
☐ Aluminium, aluminium alloys ☐ Steel, steel alloys	Moulded Fibre Reinfore Wood	ed Plastic	Internal combustion, Petrol (SI)	
Other (specify):	<u> </u>		☐ Internal combustion, LPG/CNG ☐ Electric	
			Other (specify):	
Recreational Craft Design category(-ics) related to the	of	lax Load Inst	alled propulsion type (if applicable): Outboard	
maximum recommended number of nersons:	Persons A		☐ Inboard with shaft line	
A1300031	В		Z or Sterndrive	
		520	Pod-drive	
Length of hull La: 3.80 m	D	200	Sail-drive	
Beam of hull B _a : 1.91 m		lete	Other (specify): gral exhaust propulsion (if applicable	e): Yes No 🗆
Maximum Draught T:m			imum Recommended engine power.	
Deck:			illed engine power:	kW
Fully enclosed			nber of propulsion engines:	
☐ Partially protected		Mar	imum recommended engine mass ² :	kg
Open				
This declaration of conformity is issu				nufacturer that the recreational c
mentioned above fulfils the requirem	ems specificu in Article 4 (1)	and Annex I of Di	recuve 2015/35/EU.	
Name and function: MURAT KAYA (identification of the person empowered to	view on behalf of the manufactur	Signat (or sp.	ure and title: surivalent marking)	
(scentification of the person empowered to or his authorised representative)	sign on ocean of the manufactur	er (or an-	quivaen marking)	

Essential requirements (reference to relevant articles in Annex IA & 10 of the Directive)	Harmonised standards Full Application	Harmonised standards Partist application, see tech; fle	Other reference documents 3 Full Application	Other reference documents Partial Application , see both 99	Other proof of conformity See technical, the	Specify the harmonised ⁴ standards or other reference documents used (with year of publication like 'EN ISO 8666-2002')
	Ti	ck only	one b	ох рег	line	All lines right of ticked boxes must be filled in
General requirements (2)						
Principal data – main dimensions	⊠					EN ISO 8666:2002
Watercraft Identification Number – WIN (2.1)	⊠					EN ISO 10087:2006
Watercraft Builder's Plate (2.2)	⊠					14945
Protection from falling overboard and means of reboarding (2.3)	⊠					15085
Visibility from the main steering position (2.4)	⊠					11591
Owner's manual (2.5)	⋈					10240
Integrity and structural requirements (3)						1
Structure (3.1)	⋈					12215-1,12215-4
Stability and freeboard (3.2)	⊠					6185-3
Buoyancy and flotation (3.3)	⊠					6185-3
Openings in hull, deck and superstructure (3.4)	⊠					9093,9094-1312216
Flooding (3.5)	⊠					6185-3
Manufacturer's maximum recommended load (3.6)	⊠					6185,-
Liferaft stowage (3.7)						
Escape (3.8)						
Anchoring, mooring and towing (3.9)	⊠					6185-3
Handling characteristics (4)	⊠					6185-3
Engines and engine spaces (5.1)	_	_	-	_	_	
Inboard engine (5.1.1)						
Ventilation (5.1.2)						
Exposed parts (5.1.3)						
Outboard engine starting (5.1.4)	⊠					11547
Fuel system (5,2)	_	-	-	_	-	
General – fuel system (5.2.1)	⊠					7840,9094
Fuel tanks (5.2.2)	⊠					10088,16147
Electrical systems (5.3)						
Steering systems (5.4)	_	_	-	_	_	T
General – steering system (5.4.1)	×			_		8848,10592,13929,28847,28848
Emergency arrangements (5.4.2)	×]		
Gas systems (5.5)						
Fire protection (5.6)	570	_	_		_	T 0004 4
General – fire protection (5.6.1)	×					9094-1
Fire-fighting equipment (5.6.2)						IA/D
Navigation lights, shapes and sound signals (5.7)	×					KVR
Discharge prevention (5.8) Annex I.B – Exhaust Emissions 5	⊠					8099
Annex I.B – Exhaust Emissions * Annex I.C – Noise Emissions *	-					
	52					T
Noise emissions level (I.C.1)	\boxtimes					

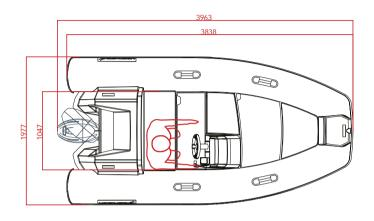
<sup>Such as non-hammonised standards, rules, regulations, guidelines, etc.

Standards published in EU Official Journal
See Declaration of Conforming of engine manufacturer

Only to be completed for boots with inboard engines or sterndrive engines without integral exhaust</sup>



Length	385 cm. / 12'6"
Beam	191 cm. / 6'3"
Weight	245 kg. / 540 lbs
Tube Diameter	0.43 m. / 16.9"
Suggested Tube Pressure	0.18 bar / 2.6 psi
No. of Chambers	3
Maximum Persons	5
Minimum Power	30 HP
Maximum Power	50 HP
Recommended Power	40 HP
Shaft Length	L
Fuel Tank Capacity	33 lt. / 8.7 US Gal
Design Category	CE - Cat. C





3.4. AXIS 4.2 DECLARATION OF CONFORMITY

Version in English language approved by RCD ADCO on 8th June 2016

iame of recreational craft manufa address:YAZIBAŞI MAH. 306			ANT OUT ITHE W.S.	
own: TORBALI - IZMIR	30K. NO. 3/1		i875Country	::TURKEY
			Count	, TOTALET
iame of authorised representative	(il applicable):			
		Best Codes	Country	_
			B+C B+D B+E B+F ble):	
Address:	no construction as	незаписне (пгарупка	ole).	
		Post Code:	Country:	
sotified Body certificate number (Date://
Andule used for noise emission ass				
			AI UG UH	
Address:				
'own:		Post Code:	Country:	ID Number:
sotified Body certificate ¹ number (if applicable):			Date://
Other Community Directives appli				
DESCRIPTION OF RECREATIO	NAL CRAFT:			
Vatercraft Identification Number:		TIR	RIB	
rand name of the Recreational Craft:	VORTHSTAR		Md.d T AXTS 4 2	
Rigid Indusable yper of half: yper of half: Manochull ull construction material: Adminime, deutinimum alloys Steel, used alloys Other (specify): cercutational Craft saign category-cisis related to the aximum recommended number of Troons:	⊠ Rigid-Inflatal ☐ Multihall ☐ Montled Fire ☐ Wood Category Number of Person A B C C 6 6 6 6 7 7 7 7 7 8 8 7 7 8 8 8 7 7 8 8 8 8	r Max Load	Sult projected sail more Are— Hamma prospilion Beginner of the projection of the pro	*
cough of hull Lat: 4.20 m cam of hull Bag: 1.96 m laximum Draught T. seck: Fully enclosed Partially peecected Open	р		Sil-drive Sil-drive Ober typerity: Integral exhaust propulsion (if appliceld Maximum Recommended engine power Installed engine power: Number of propulsion engines: Maximum recommended engine mass ² :	kW kW 0 kg
nentioned above fulfils the requirems	ents specified in Art	icle 4 (1) and Anner	Signature and title:	nufficturer that the recreational c
identification of the person empowered to r his authorised representative)	sign on behalf of the r	sanutacturer	(or an equivalent marking)	

Essential requirements (reference to relevant articles in Annex IA & IC of the Directive)	Harmonised standards Full Application	Harmonised standards Partisl application, see tech; fle	Other reference documents 3 Full Application	Other reference documents Partial Application , see tech. fle	Other proof of conformity See technical. See	Specify the harmonised ¹ standards or other reference documents used (with year of publication sike "EN ISO 8666-2002")
	<u>Ti</u>	ck only	one b	ox per	line	All lines right of ticked boxes must be filled in
General requirements (2)	570					
Principal data – main dimensions Watercraft Identification Number – WIN (2.1)	×					EN ISO 8666:2002 EN ISO 10087:2006
Watercraft beholication Number – WIN (2.1) Watercraft Builder's Plate (2.2)	×					14945
Protection from falling overboard and means of reboarding (2.3)	×					15085
Visibility from the main steering position (2.4)	×					11591
Owner's manual (2.5)	×					10240
* *	ы	ш	ш	ш		10240
Integrity and structural requirements (3) Structure (3.1)	×	П	П	П	П	12215 1 12215 4
Structure (3.1) Stability and freeboard (3.2)	×	П	П			12215-1,12215-4 6185-3
Buoyancy and flotation (3.3)	×	_	_		_	6185-3
	_			_]	
Openings in hull, deck and superstructure (3.4)	×					9093,9094-1312216 6185-3
Flooding (3.5)	×	П	П			
Manufacturer's maximum recommended load (3.6)		П	П			6185,-
Liferaft stowage (3.7)	_	_	_	_		
Escape (3.8)					_	CAOE 2
Anchoring, mooring and towing (3.9)	_			_]	6185-3
Handling characteristics (4) Engines and engine spaces (5.1)	⊠					6185-3
	П	П	П		П	Г
Inboard engine (5.1.1)			_		_	
Ventilation (5.1.2)				_		
Exposed parts (5.1.3)						11547
Outboard engine starting (5.1.4)	M					11547
Fuel system (5.2)	571	П	П	П	П	7040 0004
General – fuel system (5.2.1)	×	П	П			7840,9094
Fuel tanks (5.2.2)	_	П				10088,16147
Electrical systems (5.3)		ш	ш	Ш	ш	
Steering systems (5.4)	×					0040 40502 42020 20047 20040
General – steering system (5.4.1)	×	_	_	_]	8848,10592,13929,28847,28848
Emergency arrangements (5.4.2)			0]]	
Gas systems (5.5)	ш					
Fire protection (5.6)	-	_	_			L 0004 4
General – fire protection (5.6.1)	×					9094-1
Fire-fighting equipment (5.6.2)						LOVE.
Navigation lights, shapes and sound signals (5.7)	×]	KVR
Discharge prevention (5.8)	⊠					8099
Annex I.B – Exhaust Emissions 5						
Annex I.C – Noise Emissions ⁶	573					Г
Noise emissions level (I.C.1)	×					
Owner's manual (I.C.2)	×		Ш			

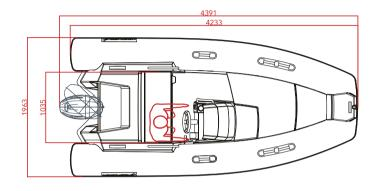
<sup>Such as non-harmonised standards, rules, regulations, guidelines, etc.

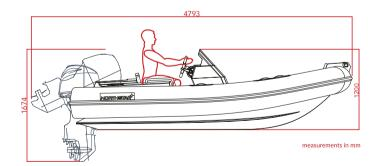
Standards published in EU Official Journal
See Declaration of Conformity of engine manufacturer

Only to be completed for boots with inboard engines or steendrive engines without integral exhaust</sup>



Length	425 cm. / 13'9"
Beam	196 cm. / 6'5"
Weight	282 kg. / 621 lbs
Tube Diameter	0.43 m. / 16.9"
Suggested Tube Pressure	0.18 bar / 2.6 psi
No. of Chambers	4
Maximum Persons	6
Minimum Power	40 HP
Maximum Power	60 HP
Recommended Power	50 HP
Shaft Length	L
Fuel Tank Capacity	42 lt. / 11.1 US Gal
Design Category	CE - Cat. C





3.5. AXIS 4.8 DECLARATION OF CONFORMITY

Version in English language approved by RCD ADCO on 8th June 2016

			ENIZ ARACL	ARI URETIMI A.S.	
Address: YAZIBAŞI MAH. 306					
Town: TORBALI - IZMIR			_Post Code: <u>35</u>	875Coun	ry: TURKEY
Name of authorised representative	(if applicable):			
Address:					
Town:			Post Code:	Coun	ry:
				B+C B+D B+E B+F	
	and construct	ion assess	ment (if applica	ble):	
Address:					
				Country:	
Notified Body certificate number					Date://
Module used for noise emission ass					
Name of Notified Body for noise er Address:	mission assess	ment (if a	pplicable):		
			Post Code:	Country:	ID Number:
Notified Body certificate ¹ number					Date://
Other Community Directives appli					
DESCRIPTION OF RECREATION		Γ:			
Watercraft Identification Number:			IT I	- R I B	
Brand name of the Recreational Craft:	MODIFICE	۸D			
Brand name of the Recreational Craft:	NUKITSI	4K		Model or Type: AALO 4.0	
Type of construction:				Craft main propulsion:	
Rigid Inflatable	■ Rigid-	Inflatable (F	RIB)	Sail, projected sail area As: Human propulsion	
Type of hull:				Engine/motor propulsion	
Monohull	Multib	ull		Other (specify):	
Hull construction material:				Installed engine type (if applicable): Internal combustion, Diesel (CI	
Aluminium, aluminium alloys			rinforced Plastic	■ Internal combustion, Petrol (SI)	
Steel, steel alloys Other (specify):	☐ Wood	1		☐ Internal combustion, LPG/CNG ☐ Electric	
				Electric Other (specify):	
Recreational Craft Design category(-ics) related to the		Number of	Max Load (kg)	Installed propulsion type (if applicable	
maximum recommended number of nersons:		Persons	(140)	Outboard Inboard with shaft line	
persons:	A B			Z or Sterndrive	
	С	8	720	Pod-drive	
Length of hull La; 4.80 m	D		7.00	Sail-drive	
Beam of hull B _a : 2.20 m				Other (specify):	ble): Yes No [
Maximum Draught T:m				Maximum Recommended engine power	r:kW
Deck				Installed engine power: Number of propulsion engines:	kw
Fully enclosed				Maximum recommended engine mass	
Partially protected Open					
0-1					
This declaration of conformity is issu	aed under the	sole respon	nsibility of the m	anufacturer. I declare on behalf of the n	nanufacturer that the recreational cr
mandani da karan da 181 aka arandani	ents specified	in Article	4 (1) and Annex	I of Directive 2013/53/EU.	
mentioned above turns the requirem				Signature and title:	
Name and function: MURAT KAYA					
Name and function: MURAT KAYA (identification of the person empowered to or his authorised representative)	o sign on behalf	of the manu	ifacturer	(or an equivalent marking)	

Essential requirements (reference to retevent articles in Annex IA & IC of the Directive)	Harmonised standards Full Application	Harmonised standards Partial application, see tech, fle	Other reference documents 3 Full Application	Other reference documents Partial Application , see tech. (fle	Other proof of conformity See technical, the	Specify the harmonised ¹ standards or other reference documents used (with year of publication like "EN ISO 8866:2002")
	Tie	k only	one b	ox per	line	All lines right of ticked boxes must be filled in
General requirements (2)	_			_		
Principal data – main dimensions	⊠					EN ISO 8666:2002
Watercraft Identification Number – WIN (2.1)	⊠	_	_	_		EN ISO 10087:2006
Watercraft Builder's Plate (2.2)	⊠					14945
Protection from falling overboard and means of reboarding (2.3)	⊠					15085
Visibility from the main steering position (2.4)	×					11591
Owner's manual (2.5)	⊠					10240
Integrity and structural requirements (3)						
Structure (3.1)	×					12215-1,12215-4
Stability and freeboard (3.2)	⊠					6185-3
Buoyancy and flotation (3.3)	×					6185-3
Openings in hull, deck and superstructure (3.4)	×					9093,9094-1312216
Flooding (3.5)	⊠					6185-3
Manufacturer's maximum recommended load (3.6)	⊠					6185,-
Liferaft stowage (3.7)						
Escape (3.8)						
Anchoring, mooring and towing (3.9)	⊠					6185-3
Handling characteristics (4)	⊠					6185-3
Engines and engine spaces (5.1)						
Inboard engine (5.1.1)						
Ventilation (5.1.2)						
Exposed parts (5.1.3)						
Outboard engine starting (5.1.4)	×					11547
Fuel system (5.2)						
General – fuel system (5.2.1)	⊠					7840,9094
Fuel tanks (5.2.2)	⋈					10088,16147
Electrical systems (5.3)						
Steering systems (5.4)						
General – steering system (5.4.1)	×					8848,10592,13929,28847,28848
Emergency arrangements (5.4.2)	×					
Gas systems (5.5)						
Fire protection (5.6)						
General – fire protection (5.6.1)	⊠					9094-1
Fire-fighting equipment (5.6.2)						
Navigation lights, shapes and sound signals (5.7)	×					KVR
Discharge prevention (5-8)	×					8099
Annex I.B – Exhaust Emissions ⁵						-
Annex I.C - Noise Emissions ⁶						
Noise emissions level (I.C.1)	×					
Owner's manual (I.C.2)	×					

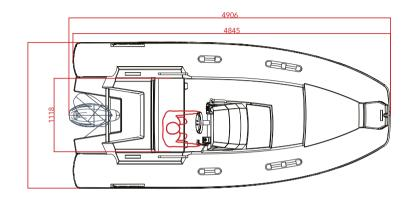
<sup>Such as non-hammonised standards, rules, regulations, guidelines, etc.

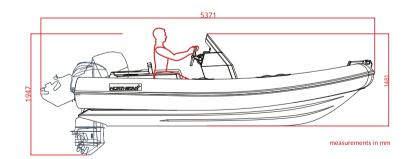
Standards published in EU Official Journal
See Declaration of Conforming of engine manufacturer

Only to be completed for boots with inboard engines or sterndrive engines without integral exhaust</sup>



Length	485 cm. / 15'9"
Beam	223 cm. / 7'3"
Weight	420 kg. / 925 lbs
Tube Diameter	0.46 m. / 18.1"
Suggested Tube Pressure	0.18 bar / 2.6 psi
No. of Chambers	4
Maximum Persons	8
Minimum Power	50 HP
Maximum Power	80 HP
Recommended Power	70 HP
Shaft Length	L
Fuel Tank Capacity	51 lt. / 13.5 US Gal
Design Category	CE - Cat. C
-	





3.6. AXIS 5.3 DECLARATION OF CONFORMITY

Version in English language approved by RCD ADCO on 8th June 2016

Name of recreational craft manufa	cturer: RIBTECH DENIZ ARACL	ARI URETIMI A.S.	
Address:YAZIBAŞI MAH. 306	SOK. NO: 3/1		
Town: TORBALI - IZMIR	Post Code: 35	5875Country:	TURKEY
Name of authorised representative	(if applicable):		
Address:			
Town:	Post Code:	Country:	
		B+C	G □ H
	and construction assessment (if applica	ble):	
Address:	Part Cada	Country:	ID Number:
	(if applicable):		Date: / /
	essment (if applicable):		
		XI 000H	
Address:			
Town:		Country:	
Notified Body certificate ¹ number			Date://
Other Community Directives appli			
DESCRIPTION OF RECREATION			
Watercraft Identification Number:	TIR	RIB	
Brand name of the Recreational Craft:	NORTHSTAR	Model or Type: AXIS 5.3	
ype of construction:		Craft main propulsion:	
Rigid Inflatable	Rigid-Inflatable (RIB)	Sail, projected sail area As:	
Type of hull:		Human propulsion	
Monohuli	☐ Multibull	■ Engine/motor propulsion □ Other (specify):	
_		Installed engine type (if applicable):	
full construction material:	Moulded Fibre Reinforced Plastic	☐ Internal combustion, Diesel (CI)	
Hull construction material:		Internal combustion, Diesel (CI) Internal combustion, Petrol (SI)	
full construction material:		☐ Internal combustion, Diesel (CI) ☐ Internal combustion, Petrol (SI) ☐ Internal combustion, LPG/CNG ☐ Electric	
tull construction material: Aluminium, aluminium alloys Steel, soed alloys Other (specify):	☐ Wood	☐ Internal combustion, Diesel (CI) ☐ Internal combustion, Petrol (SI) ☐ Internal combustion, LPG/CNG ☐ Electric ☐ Other (specify): ☐	
tull construction material: Aluminium, aluminium alloys Steel, seed alloys Other (specify): Recreational Craft	Category Number Max Load of Go	☐ Internal combustion, Diesel (CI) ☐ Internal combustion, Petrol (SI) ☐ Internal combustion, LPG/CNG ☐ Electric ☐ Other (specify): ☐ Installed propulsion type (if applicable):	
auli construction material: Atominium, aluminium alloys Steel, steel alleys Other (specify): Recreational Craft Sesign category(-ies) related to the maximum recommended number of	Category Number Max Load of (kg)	Internal combustion, Diesel (CI) Internal combustion, Petrol (SI) Internal combustion, LPG/CNG Electric Other (specify); Installed propulsion type (if applicable): Outboard	
auli construction material: Atominium, aluminium alloys Steel, steel alleys Other (specify): Recreational Craft Sesign category(-ies) related to the maximum recommended number of	Category Number of (kg) A Max Load (kg)	☐ Internal combustion, Diesel (CI) ☐ Internal combustion, Petrol (SI) ☐ Internal combustion, LPG/CNG ☐ Electric ☐ Other (specify): ☐ Installed propulsion type (if applicable):	
auli construction material: Atominium, aluminium alloys Steel, steel alleys Other (specify): Recreational Craft Sesign category(-ies) related to the maximum recommended number of	Category Number of (kg) A B	☐ Internal combustion, Deset (CI) ☐ Internal combustion, Petrol (SI) ☐ Internal combustion, Petrol (SI) ☐ Internal combustion, LPG/CNG ☐ Electric ☐ Onte (specify): Installed propulsion type (if applicable): ☐ Onboard ☐ Inboard with shaft line	
Tall construction material: Aluminium, aluminium alloys Sted, seel alloys Other (peedly): Secretional Craft Design category(-is) related to the Naximum recommended number of Persons:	Category Number of (kg) A Max Load (kg)	Internal combustion, Diesel (Cl) Internal combustion, Peel (Cl) Internal combustion, Peel (Cl) Effective Charles (peel) Internal combustion (p. (Cl) (peel) Internal combustion (p. (Cl) (peel) (peel) Internal combustion (p. (Cl) (peel)	
tall construction material: Aluminium, aluminium alloys Steel, seet alloys Other (speedly); Beergational Craft Package category(-is) related to the beautiful and the services: Comparison of the services of the	Category Number Max Load of (kg) A C 9 9 900	Internal combustion, Diesel (Cl) Internal combustion, Perd (Cl) Internal combustion, PCCNNO Internal combustion, PCCNNO Internal combustion, IPGCNNO Internal combustion, IPGCNNO Internal combustion (IPGCNNO IPGCNNO IPG	
tull construction material: Aluminium, aluminium alloys Steel, soed alloys Other (specify); Secressional Craft Selicy actingsys-(es) related to the naximum recommended number of errorson.	Category Number Max Load of (kg) A C 9 9 900	Internal combustions, Doesd (CT) Internal combustions, Pared (ST) Internal combustions, LPG/CNG Execute Coder (specify)* Internal combustions, LPG/CNG Execute Coder (specify)* Internal combustions type (10 applicable): Coderate C	
full construction material: Automission, attentions alloys	Category Number Max Load of (kg) A C 9 9 900	Internal combustion, Diesel (Cl) Internal combustion, Perd (Cl) Internal combustion, PCCNNO Internal combustion, PCCNNO Internal combustion, IPGCNNO Internal combustion, IPGCNNO Internal combustion (IPGCNNO IPGCNNO IPG	: Y⇔□ No□ kw kw
Tall construction material: deminism, aluminism alloys Sect., seed alloy cheer (specify) terrestimal Craft terres	Category Number Max Load of (kg) A C 9 9 900	Internal combostions, Doesd (CT) Internal combostions, Period (CT) Internal combostions, LPGCNG Electrical Electrical Internal combostions, LPGCNG Electrical Internal combostions, LPGCNG Electrical Internal combostions, LPGCNG Internal combostions In	kW kW
full construction material: Automission, attentions alloys	Category Number Max Load of (kg) A C 9 9 900	Internal combastions, Doesd (CT) Internal combastions, Period (ST) Internal combastions, LPG-CNG Electric Control (specify) Control	kW kW
tall construction material: Mainimine, duratinism alloys Sect, seed also Sec	Category Number Max Load of (kg) A C 9 9 900	Internal combostions, Doesd (CT) Internal combostions, Period (CT) Internal combostions, LPGCNG Electrical Electrical Internal combostions, LPGCNG Electrical Internal combostions, LPGCNG Electrical Internal combostions, LPGCNG Internal combostions In	kW kW
fall construction material: Maintaines, dustriniers alloys Seek, Seek alloys Deck, Seek, Se	Category Number Max Load of (kg) A C 9 9 900	Internal combostions, Doesd (CT) Internal combostions, Period (CT) Internal combostions, LPGCNG Electrical Electrical Internal combostions, LPGCNG Electrical Internal combostions, LPGCNG Electrical Internal combostions, LPGCNG Internal combostions In	kW kW
full construction material: Continuines, deminism alloys	Wood Category Number Max Load Persons (kg) A B C 9 900 D D	Internal combustions, Doesd (CT)	kW kW ø kg
fall construction material: Mainimine, aluminime alloys Seel, seed align Seed align Seel, seed ali	Category Number Max Load of Gap (1) A Person (1) Category Number (1) Category (1) C	Internal combastion, Doesd (CT)	kW kW g kg
tall construction material: duminism, aluminism alloys Secl., seed align Secl.	Category Number Max Load of Gap (1) A Person (1) Category Number (1) Category (1) C	Internal combostions, Doesd (CT)	kW kW g kg

Essential requirements (reference to relevant articles in Annex IA & IC of the Directive)	Harmonised standards Full Application	Harmonised standards Partial application, see tech. Ne	Other reference documents 3 Full Application	Other reference documents Partial Application , see text file	Other proof of conformity See technical, tie	Specify the harmonised ⁴ standards or other reference documents used (with year of publication like 'EN ISO 8666-2002')
	Tic	ck only	one b	ox per	line	All lines right of ticked boxes must be filled in
General requirements (2)		_	_		_	
Principal data – main dimensions	⊠					EN ISO 8666:2002
Watercraft Identification Number – WIN (2.1)	⊠	_	_]	_	EN ISO 10087:2006
Watercraft Builder's Plate (2.2)	⊠					14945
Protection from falling overboard and means of reboarding (2.3)	×					15085
Visibility from the main steering position (2.4)	×					11591
Owner's manual (2.5)	IXI	ш	ш	ш	ш	10240
Integrity and structural requirements (3) Structure (3.1)	×	П	П	П	П	12245 1 12245 4
Structure (3.1) Stability and freeboard (3.2)	×	П	П			12215-1,12215-4 6185-3
, , , ,	_	_	_	_	_	
Buoyancy and flotation (3.3)	×					6185-3 9093,9094-1312216
Openings in hull, deck and superstructure (3.4)	×					6185-3
Flooding (3.5) Manufacturer's maximum recommended load (3.6)	×		П			6185,-
Liferaft stowage (3.7)						6185,-
		П	П			
Escape (3.8)	×					CADE 3
Anchoring, mooring and towing (3.9) Handling characteristics (4)	N N					6185-3
Engines and engine spaces (5.1)	M	П	П		ш	6185-3
Inboard engine (5.1.1)	П	П	П	П	П	
Ventilation (5.1.2)	П	П	П	П	П	
Exposed parts (5.1.3)						
Outboard engine starting (5.1.4)	×					11547
	ы	П	ш			11347
Fuel system (5,2) General – fuel system (5,2.1)	⊠		П			7840,9094
General – tuel system (5.2.1) Fuel tanks (5.2.2)	×					10088,16147
Electrical systems (5.3)						10088,16147
Steering systems (5.4)	ш	ш	ш		ш	
General – steering system (5.4.1)	×					9949 10502 12020 29947 29949
Emergency arrangements (5.4.2)	×					8848,10592,13929,28847,28848
Gas systems (5.5)						
Fire protection (5.6)	-					<u> </u>
General – fire protection (5.6.1)	Ø	П	П	П	П	9094-1
Fire-fighting equipment (5.6.2)	П		П	П	П	30311
Navigation lights, shapes and sound signals (5.7)	⊠					KVR
Discharge prevention (5.8)	×					8099
Annex I.B – Exhaust Emissions 5	-	ш		J		1 0055
Annex I.C - Noise Emissions 6						
Noise emissions level (I.C.1)	×	П	П	П		
recourse compared to the (1.0.1)	×		1] [1	

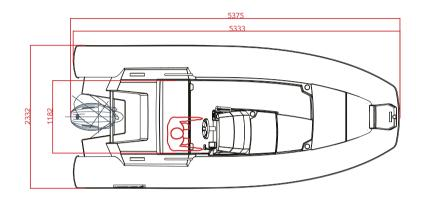
<sup>Such as non-hammonised standards, rules, regulations, guidelines, etc.

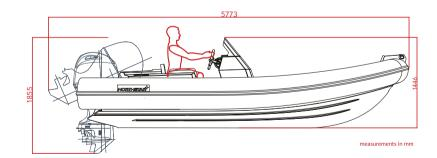
Standards published in EU Official Journal
See Declaration of Conforming of engine manufacturer

Only to be completed for boots with inboard engines or sterndrive engines without integral exhaust</sup>



Length	535 cm. / 17'5"
Beam	233 cm. / 7'8"
Weight	495 kg. / 1092 lbs
Tube Diameter	0.48 m. / 18.9"
Suggested Tube Pressure	0.18 bar / 2.6 psi
No. of Chambers	4
Maximum Persons	9
Minimum Power	70 HP
Maximum Power	115 HP
Recommended Power	90 HP
Shaft Length	L
Fuel Tank Capacity	62 lt. / 16.4 US Gal
Design Category	CE - Cat. C





4. BOAT IDENTIFICATION, EQUIPMENT AND FEATURES

4.1. FRP SECTION

4.1.A. CONSTRUCTION

Northstar AXIS Tender fiberglass sections are made of polyester resin with fiberglass layers by hand lay up and/or vacuum infusion methods. The boat is manufactured using a combination of bidirectional glass fabric and bi-axial fabric type glass fiber. The hull is reinforced with longitudinal and transverse reinforcement elements. The areas between the hull reinforcements are filled with closed cell polyurethane.

The deck is solid laminate using a combination of bi-directional cloth glass, core-mat, honeycomb, and some chopped strand mat. Non-slip deck texture is built into the molding.

4.1.B. DECK FITTINGS AND CONSOLE FEATURES

There is anchor storage at the bow of the boat.

Lids can be lifted by integrated handles on them after the latches are opened.

In all AXIS tenders, aft seat lid opens to the rear storage area. In AXIS 4.2, AXIS 4.8, and AXIS 5.3, this storage area contains the battery, ladder and fuel-water separator and the 360° light (under the lid). In AXIS 3.1, AXIS 3.4, and AXIS 3.8 battery is located under the seat port side of the console.

In all AXIS models, engine wells are self-draining, the decks are self-drained underway. For draining the deck, remove the expansion plug(s) located at the bottom of the aft seat and drive your boat right below the planning speed for water to be discharged. Replace the expansion plug.

A small amount of water may remain on the sides of the tube which may flow forward during deceleration.



Some accessories on the console may vary depending on the model and hardware.

4.2. INFLATABLE TUBES

4.2.A. TUBES

The tubes of Northstar AXIS Tenders are manufactured using Hypalon (CSM) fabric.

The boat has inflation chambers around the hull. Under normal circumstances, slight overpressure can be used, however, the boat should never be used while the tubes are underinflated.



Although the inflatable tubes of Northstar AXIS Tenders are tested by over-pressurization and will withstand up to 30 % pressure rises due to temperature differences, it is important to check the pressure of the compartments at regular intervals and adjust them to a maximum of 180 mbar (2.6 psi) to prevent premature wear of the tubes.



Especially in summer when the air temperature is high, tubes should be brought to working pressures during the hottest hours of the day. In this way, overpressurization of tubes due to sun's heat can be prevented.

4.2.B. INFLATION / DEFLATION

Inflation

Inflate the tubes to 60-70 % of the recommended maximum pressure in the following order – pre-inflation:

- 1. Port aft chamber
- 2. Starboard aft chamber
- 3. Port front chamber
- 4. Starboard front chamber

In AXIS 3.1, AXIS 3.4 and AXIS 3.8, there are only 3 chambers on the tube. On these models the pre-inflation order should be as follows:

- 1. Port aft chamber
- 2. Starboard aft chamber
- 3. Bow Chamber

Then, fill the chambers to the recommended pressure in the same order.



Do not inflate a single section fully before pre-inflating other chambers first.

Deflation

Deflate the tubes to $25-35\,\%$ of the recommended pressure in the reverse of the inflation order (starting from bow chamber) – predeflation.

Then you can deflate all of the remaining air.



The tube is slippery, especially when wet. Stepping on the tube can be dangerous in these situations. Handles are available on the tube for safety.



Do not deflate a single section fully before pre-deflating other chambers first.

Then, winch the boat onto the trailer and secure it. Finally, drive the trailer with boat aboard carefully out of the ramp to a designated parking area for cleanup, reloading, and an equipment safety check. Practice will make launch and retrieval a simple procedure. The best advice is to retrieve your AXIS Tender cautiously with safety as your primary concern.

Storage of the Trailer

Since your Northstar AXIS Tender may be sitting on its trailer for quite some time before it is used again, it is important to store the trailer properly. To remove weight from the wheels, put cinderblocks or wood beams under the tongue and all four corners of the trailer frame.

13. WARRANTY TERMS

NORTHSTAR warrants to the original retail purchaser of this boat that it will, at its sole option, offer warranty as described hereunder;

13.1. GENERAL WARRANTY

NORTHSTAR boats are warranted to the original purchaser to be free of defects in materials or workmanship for a period of two (2) years from the date of delivery, subject to all limitations and conditions contained herein.



Limitations apply for commercial use/rental operations. Severe duty craft are not warranted by NORTHSTAR. Light duty commercial users may be entitled to a limited 1 year warranty. (Please contact Northstar or your dealer if in doubt)

13.2. STRUCTURAL HULL WARRANTY

Repair or replace the fiberglass hull if it is found to be structurally defective in material or workmanship for a period of five (5) years from the date of purchase. For this warranty, the hull is defined as the single fiberglass casting, which rests on the water and the upper deck molding connected to it. This warranty is subject to all limitations and conditions explained below.



13.3. TUBE WARRANTY

NORTHSTAR warrants to the original retail purchaser of this boat that it will at its sole option, repair or replace the Neoprene / Hypalon tube if it is found to be defective in material or workmanship for a period of two (2) years from the date of purchase.



Northstar further warrants its tube fabric and tube seams to hold air (per ISO 6185) to perform for a period of 5 years. This warranty is subject to all limitations and conditions explained below. The "air tightness" guarantee period according to ISO 6185, accepts the pressure change of max 20% in 24 hours.

Tube warranty period to hold air will commence after a maximum period of 1 year from the Bill of Lading date of the boat even if it remains in dealer inventory.

13.4. EXTERIOR FINISH WARRANTY

NORTHSTAR warrants its exterior gelcoat finish to be free from cosmetic defects, including blisters, cracks, or crazing for a period of one (1) year from the date of delivery to the original retail purchaser, subject to all limitations and conditions contained herein. Powdercoatings are warranted for 2 years provided they be washed with fresh water after each salt water use. Even the smallest of damages on the powdercoating must be repaired at once.

13.5. CUSTOMER OBLIGATIONS

The following procedures and customer obligations are conditions precedent to the availability of any benefits under warranty terms:

- Warranty coverage is available only to customers who purchased from an Authorized NORTHSTAR Dealer.
- Routine and timely maintenance and proper upkeep as outlined in the Owners Manual is the responsibility of the owner and is necessary to obtain warranty coverage.
- All warranty work is to be carried out at NORTHSTAR factory, authorized services or authorized distributors of NORTHSTAR. After it has been established that there is a valid claim under this warranty, NORTHSTAR will authorize, in writing, repairs to be made. Transportation or any other haul out or handling expenses to and from the repair facility will not be covered by this warranty and is the responsibility of the boat owner.
- The purchaser must give the dealer from whom the boat was purchased written notice of any claim under this warranty period and within a reasonable period of time (not to exceed thirty (30) days) after the defect is or should have been discovered. NORTHSTAR will not repair any condition or replace any part if a claim is not made on time.
- NORTHSTAR will not repair any condition or replace any part if the use of the boat is continued after the defect is or should have been discovered; such continued use causes other or additional damage to the boat or parts of the boat.

- Only the dealer should write or call the "warrantor", NORTHSTAR.
- NORTHSTAR will then determine whether the claim is covered by this warranty and will advise the dealer.
- The dealer will contact the NORTHSTAR Boat owner regarding instructions for delivery of boat or part for warranty repair if it is covered under warranty.

13.6. WARRANTY EXCEPTIONS

NORTHSTAR warranty does not cover the following:

- If the Hull Identification Number (HIN) molded to the transom is changed, defaced, or tampered with in any way.
- Engines, metal plating or finishes, windshield breakage, leakage, fading and deterioration of paints, canvas, upholstery, and fabrics;
- Gelcoat surfaces including, but not limited to, cracking, crazing, discoloration or blistering beyond the one (1) year warranty period;
- Routine maintenance items, adjustments, normal wear and tear, puncture, discoloration, oxidation, abrasion, mildew. Wear and tear items include but not limited to rubbing strakes, keel guards, and ropes.
- Accessories and items which were not part of the boat when shipped from the NORTHSTAR factory, and/or any damage caused thereby;

- Damage caused by misuse, accident, galvanic corrosion, negligence, lack of proper maintenance, theft, environmental corrosion, acid rain, chemical fallout, bird lime, tree sap, hail, extreme weather, mechanical shocks or improper tampering;
- Esthetical defects (stains, scratches, mold, pressure marks, dirt, deformation) on the tube surface
- Any boat used for racing, competitions, rental and commercial operations (see 3. GENERAL WARRANTY)
- Use of the boat with improper tube inflation:
- If powdercoated surfaces are not maintained well and not rinsed after each salt water use
- Any boat operated contrary to any instructions furnished by NORTHSTAR or operated in violation of any laws, rules or regulations;
- If alterations have been made to the boat;
- If tube covers or tube sleeves are used;
- Transportation costs of the boat or parts, or any other haul out or handling expenses to and from the repair facility,
- Any published or announced catalog performance characteristics of speed, fuel, and oil consumption, and static or dynamic performance in the water;

- Any boat that has been powered beyond NORTHSTAR's power or engine weight recommendations;
- Boats damaged by accident and boats damaged while being loaded onto, transportation upon or unloaded from trailers, cradles, or other devices used to place boats in the water, remove boats from water or store or transport boats on or over land;
- Costs or charges derived from inconveniences or loss of use, commercial or monetary loss due to time loss and any other special, incidental or consequential damage of any kind or nature;
- Improper use, in particular negligent use, or rash use, misuse, or abnormal use:
- Use of damaging chemicals in cleaning, use of abrasives
- Accident or catastrophe such as but not limited to explosion, fire, flood, storm, lightning, transport, riot, theft, earthquake and collision;
- Unsuitable storage or transportation conditions including but not limited to storing in an environment suitable for mildew growth, storing wet, fouled, unprotected, overinflated, under freezing temperatures, under extremely hot conditions, unventilated conditions, transporting or storing hull unevenly supported.
- Any repair or replacement of parts covered by this warranty will not extend the life of this warranty or any downtime period for repairs will not be added to the warranty period.

13.7. TRANSFER OF WARRANTY

This warranty automatically transfers to subsequent owners within the warranty period offered to the original purchaser. Warranty will not be transferred on any commercially operated craft.





13.8. GENERAL PROVISIONS

ALL GENERAL, SPECIAL, INDIRECT, INCIDENTAL, AND/OR CONSEQUENTIAL DAMAGES ARE EXCLUDED FROM THIS WARRANTY. The owner's sole remedy is the repair or replacement of the vessel or it's allegedly defective parts and that no other legal or equitable remedies shall be available to the owner. Some countries do not allow the exclusion of incidental or consequential damages, so the foregoing may not apply to you. NORTHSTAR MAKES NO WARRANTY, OTHER THAN CONTAINED HEREIN: ANY WARRANTY OF MERCHANTABILITY OR FITNESS FOR A PARTICULAR PURPOSE ARISING IN COUNTRY LAWS IS LIMITED TO THE PERIOD OF THIS WARRANTY. ALL OBLIGATIONS OF NORTHSTAR SPECIFICALLY SET FORTH HEREIN. NORTHSTAR DOES NOT AUTHORIZE ANY PERSON OR DEALER TO ASSUME ANY LIABILITY IN CONNECTION WITH NORTHSTAR BOATS. NORTHSTAR's obligation concerning this warranty is limited to making repairs to or replacing the defective parts, and no claim for breach of warranty shall be cause for cancellation or rescission of the contract of sale or any boat manufactured by NORTHSTAR.

NORTHSTAR will discharge its obligations under this warranty as rapidly as possible, but cannot guarantee any specific completion date due to the different nature of claims that may be made and services that may be required. NORTHSTAR reserves the right to change or improve the design of its boats without obligation to modify any boat previously manufactured. This warranty gives you specific legal rights, and you may also have other rights which may vary from country to country.

NORTHSTAR shall in no way be responsible for any repairs, not PRE-AUTHORIZED by NORTHSTAR, in writing, or repairs performed by a repair facility, not PRE-AUTHORIZED.

Thank you for choosing a NORTHSTAR RIB.





RIBTECH DENİZ ARAÇLARI ÜRETİMİ A.S.

<u>Address:</u> Yazıbaşı Mh. 306 Sk. No:3/1 Torbalı / Izmir 35875 Turkey <u>Phone:</u> 0 232 853 90 44 <u>Fax:</u> 0 232 853 90 14

E-Mail: info@ribtech.com

www.northstarboats.com

ISO 9001 ISO 14001 ISO 10002 OHSAS 18001 BUREAU VERITAS Certification

